13JUL21

June Operations Report

Activity:

Month of June Volume

6-Month Volume

Incidents-107

Incidents-448

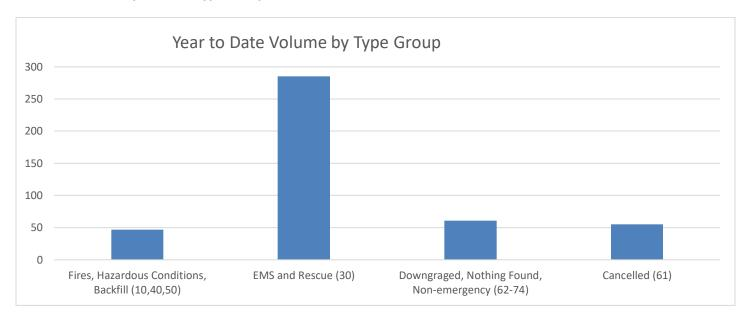
EMS 61%

EMS 63%

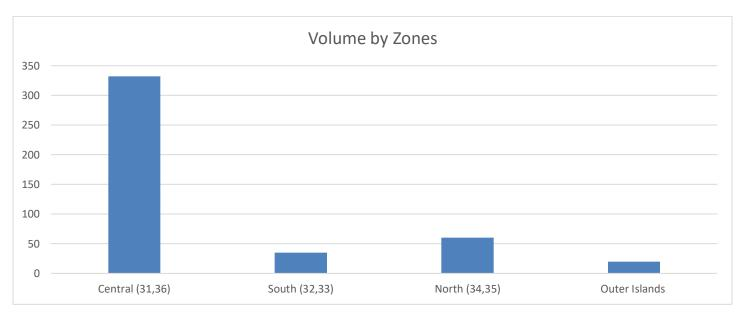
Fire 39%

Fire 38%

6-Month Volume by Incident Type Groups:



6-Month Volume by Zones:

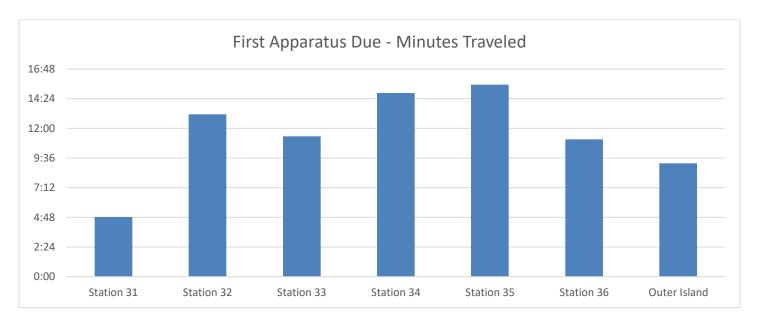


6-Month Performance Measures:

Reaction Time Aggregate- 1:48

Travel Time Aggregate- 7:24

Travel Time First Due:



Operations Activities:

Minimum Staffing for June was met.

Coordinated county-wide mapping for Landing Zones and Landing Beaches.