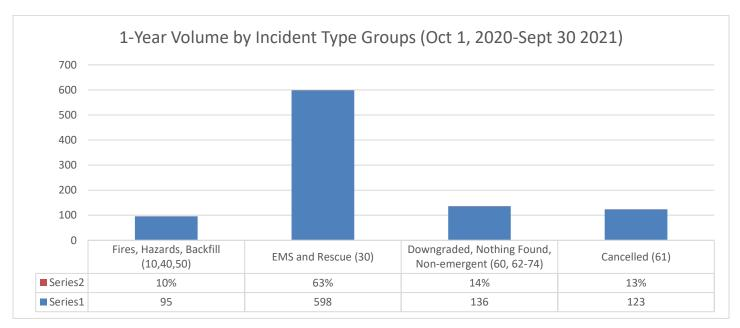
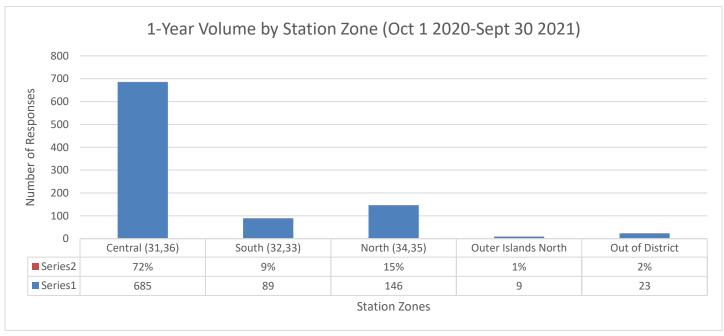
## 11NOV21 – Fire Commissioner Meeting

October Operations Report San Juan Island Fire and EMS

## **Activity by Record Volume:**

1-Month Vol (Oct)	<b>Qrtly High (Jun-Sept)</b>	<u>Qrtly Low (Dec-Mar)</u>	1-Year Vol (Oct-Sept)
Incidents-94	Incidents-323	Incidents-158	Incidents-953
EMS 63%	EMS 60%	EMS 64%	EMS 62%
Fire 37%	Fire 40%	Fire 36%	Fire 38%
~3.1 per day	~3.5 per day	~1.75 per day	~2.6 per day

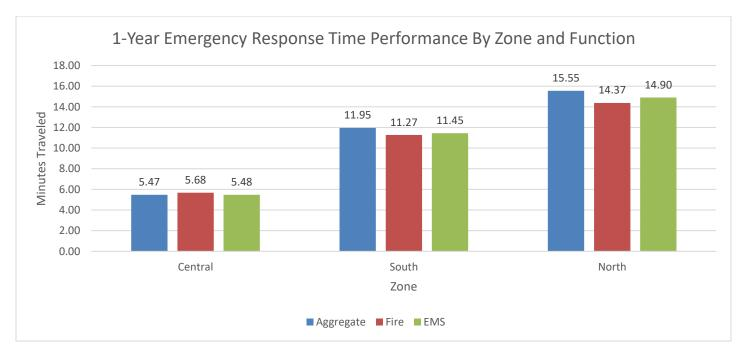




## 1-Year Emergency Response Time Performance Measures:

Reaction Time Aggregate- 1:42	Travel Time Fire Central- 5:41	Travel Time North (Agg)- 15:33	
Reaction Time EMS- 1:39	Travel Time EMS Central- 5:29	Travel Time Fire North- 14:22	
Reaction Time Fire- 2:02	Travel Time South (Agg)- 11:57	Travel Time EMS North- 14:54	
Travel Time Aggregate- 7:42	Travel Time Fire South- 11:16	*Travel Time Aggregate Outer Islands- 25:03	
Travel Time Central (Agg)- 5:28	Travel Time EMS South- 11:27		

\*insufficient data set



## **Operations Activities:**

Minimum Staffing for October was met

Evaluation of Staffing Needs Based on Zones

Training Schedule: Ongoing, FF Academy, EMT Academy, Wildland Academy

Staffing Backfill Planning

Waldron MOU Wrap

Recruitment Newspaper Add and Mailer

Commercial Burn Inspections Procedure for Fire Districts (County Wide)